ADE-1F2 DS double seal - for non-armoured cable

Technical specification















Suitable for the following cable types:

■■■ Non-armoured cable

Marine shipboard cable; Type P cable

Tray cable

Double seal provides 100% of cable clamping

Operating temperature:

-60°C to +140°C



Material:

Nickel-plated brass for superior corrosion resistance. 316 stainless steel, bronze and aluminum options available. It is recommended that a suitable lubricant is used on all threads of stainless steel and aluminum versions.

Ingress protection (IP):

IP66 / IP68 according to the method of attachment and the condition of the equipment area, see page 13.

Certifications and compliances:

ATEX certificate no: INERIS12ATEX0032X

Zones 1 and 2, Groups IIA, IIB and IIC Zones 21 and 22, Groups IIIA, IIIB and IIIC

(Ex) II2GD / Ex db IIC / Ex eb IIC / Ex tb IIIC

🖭 IM2 / Ex db I / Ex eb I ; For mining applications

Brass or bronze: ADE sizes 8 to 17; 1" to 4" NPT, ISO 32 to 110 Stainless steel: ADE sizes 8 to 17; 3/8" to 4" NPT, ISO 16 to 110

IECEx certificate no: IECEx INE 12.0025X

Zones 1 and 2, Groups IIA, IIB and IIC Zones 21 and 22, Groups IIIA, IIIB and IIIC Ex db IIC / Ex eb IIC / Ex nRc IIC / Ex tb IIIC

Ex db I / Ex eb I; For mining applications

Brass or bronze: ADE sizes 8 to 17; 1" to 4" NPT, ISO 32 to 110 Stainless steel: ADE sizes 8 to 17; 1" to 4" NPT, ISO 32 to 110

Other certificates:

CEPEL 05.0558X **CCoE** P360379-1 KOSHA 2015-BO-0249 to 0256 NANIO TC-RU C-FR. F605.B.00858 NEPSI GYJ13.1082X **SABS** MS/15-0314X

Shipping application:

ABS 14-HS1274083-PDA **BV** 40910/A0 BV **DNV** TAE000010X **Lloyds** 11/00072 **DTS-01:1991** compliant

UL certification:

(I) 3DJN E310130 ; Class I, Zone 1*, AEx e II

ADE sizes 3 to 8, 1/2" to 1 1/4" NPT or ISO 20 to 40 with TC-ER-HL non-armoured cable up to 1" diameter.

3DJN E310130 Class I Zone 2*, AEx e II, Ex e II

ADE sizes 3 to 17, NPT 1/2" to 4" or ISO 20 to 110 with non-armoured cable types ITC, MV, PLTC, TC-ER, TC-ER-HL, TC.

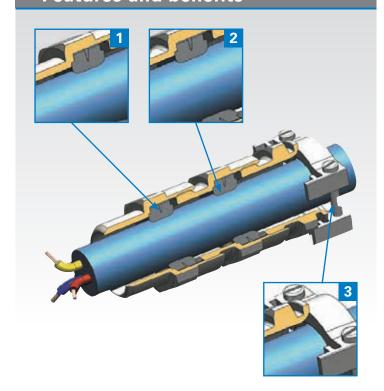
3LRC E314047 Class I Zone 2*, AEx e II, Ex e II

ADE sizes 3 to 17, NPT 1/2" to 4" or ISO 20 to 110 with non-armoured

* Can be used in Div.2 provided that the enclosure contains no components that produce arcs or sparks.

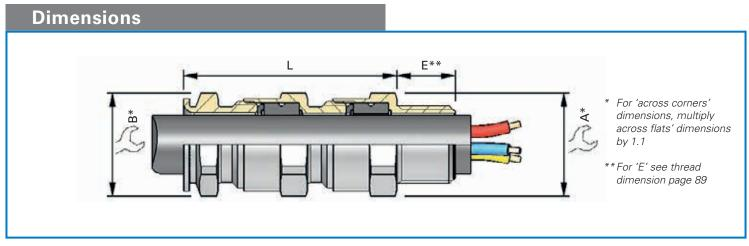


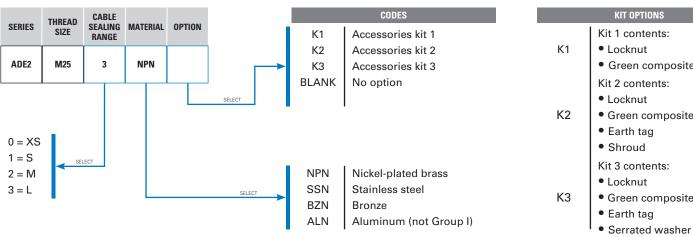
Features and benefits



- 1: Flameproof and sealing on outer sheath of the cable.
- Environmental sealing and controlled pulling resistance on outer sheath of the cable.
- 3: Additional clamping for strain relief (optional).

ADE-1F2 DS - order codes and dimensions





KII UPIIUNS							
	Kit 1 contents:						
K1	Locknut						
	 Green composite washer 						
	Kit 2 contents:						
	Locknut						
K2	 Green composite washer 						
	● Earth tag						
	Shroud						
	Kit 3 contents:						
	Locknut						
K3	 Green composite washer 						
	● Earth tag						

SELECTION TABLE						DIMENSIONS						
SERIES	THREAD SIZE	THREAD SIZE CODE	THREAD SIZE	THREAD SIZE CODE	CABLE SEALING	CABLE SEALING RANGE ISO/(NPT)	А	В	L (LENGTH)	ADE GLAND SIZE	CATALOG NUMBER ISO	CATALOG NUMBER NPT
	ISO		NPT		RANGE	OUTER SHEATH MIN - MAX			(LENGTH)			
ADE2	12	M12*	-	-	3	4.5 - 8.0	17	17	42	4	ADE2M123NPN	-
ADE2	16	M16*	-	-	2	4.5 - 8.5	17	19	42	4	ADE2M162NPN	-
ADE2	16	M16*	-	-	3	7.0 - 12.0	19	19	47	5	ADE2M163NPN	-
ADE2	20	M20	1/2''	N050	0	2.7 - 5.5	15	24	42	3	ADE2M200NPN	ADE2N0500NPN
ADE2	20	M20	1/2''	N050	1	4.5 - 8.5	17	24	42	4	ADE2M201NPN	ADE2N0501NPN
ADE2	20	M20	1/2''	N050	2	7.0 - 12.0	19	24	47	5	ADE2M202NPN	ADE2N0502NPN
ADE2	20	M20	1/2"	N050	3	10.0 - 16.0 (15.5)	24	24	54	6	ADE2M203NPN	ADE2N0503NPN
ADE2	25	M25	3/4''	N075	1	7.0 - 12.0	19	30	47	5	ADE2M251NPN	ADE2N0751NPN
ADE2	25	M25	3/4′′	N075	2	10.0 - 16.0	24	30	54	6	ADE2M252NPN	ADE2N0752NPN
ADE2	25	M25	3/4′′	N075	3	13.5 - 20.5	30	30	63	7	ADE2M253NPN	ADE2N0753NPN
ADE2	32	M32	1′′	N100	3	18.0 - 27.5 (26.0)	41	41	79	8	ADE2M323NPN	ADE2N1003NPN
ADE2	40	M40	1 1/4"	N125	3	23.0 - 34.0	48	48	86	9	ADE2M403NPN	ADE2N1253NPN
ADE2	50	M50	1 1/2"	N150	2	29.0 - 41.0	55	55	90	10	ADE2M502NPN	ADE2N1502NPN
ADE2	-	-	2''	N200	2	35.0 - 48.0	64	64	90	11	-	ADE2N2002NPN
ADE2	50	M50	-	-	3	35.0 - 45.0	64	64	99	11	ADE2M503NPN	-
ADE2	63	M63	2''	N200	3	42.0 - 56.0 (53.0)	72	72	106	12	ADE2M633NPN	ADE2N2003NPN
ADE2	75	M75	2 1/2"	N250	3	50.0 - 65.0 (62.5)	85	85	119	13	ADE2M753NPN	ADE2N2503NPN
ADE2	90	M90	3''	N300	2	58.0 - 74.0	95	95	123	14	ADE2M902NPN	ADE2N3002NPN
ADE2	90	M90	3''	N300	3	66.0 - 83.0 (78.0)	110	110	139	15	ADE2M903NPN	ADE2N3003NPN
ADE2	110	M110	3 1/2"	N350	2	75.0 - 93.0 (92.0)	120	120	139	16	ADE2M1102NPN	ADE2N3502NPN
ADE2	110	M110	4''	N400	3	85.0 - 104.0	135	135	156	17	ADE2M1103NPN	ADE2N4003NPN

^{*} Not UL certified. All dimensions in mm. Above catalog numbers are for nickel-plated brass; refer to order code diagram for other options. For Group I certification, see page 80.